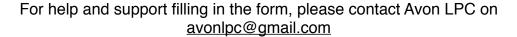
PharmOutcomes[®]

Emergency Supply Service Easy Guide





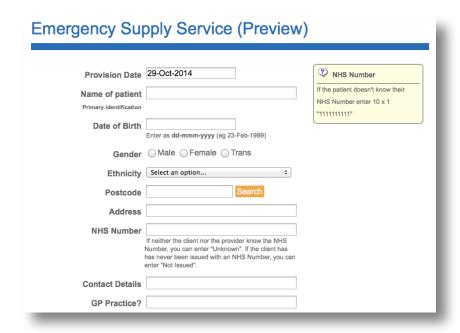
To claim reimbursement for South Gloucestershire CCG Emergency Supply Service that have processed in your pharmacy you need to complete the following service.

Service Outline

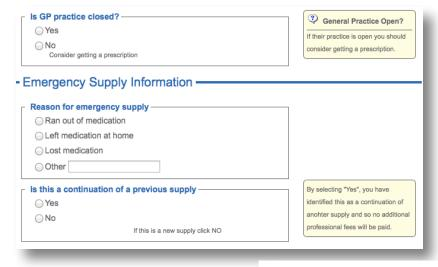
The service is designed to take the pressure off Out of Hours GP services and A&E. The service allows you to make an emergency supply at the request of a patient (following all regulations laid down to make this supply lawful), yet rather than charging the patient, you record the information in PharmOutcomes and South Gloucestershire CCG reimburse you. The service specification can be found on the LPC website.

Emergency Supply Service - South Gloucestershire CCG

This service records the details of the patients along with allowing you to claim for the medication supplied. This will improve payment for the service along with providing invaluable activity data to help support the continued commissioning of the service.



Fill in all the details relating to the patient including their registered GP practice.



You can add three medications per entry. If you need to supply more than three medicines to a patient, complete a new record. Please note, you must enter "yes" to "is this a continuation of supply" to ensure you only receive one professional fee. (see screen shot to the left)

No OTC lines

This service is for POMs.

More than three

medicines supplied?

three medicines, please use another

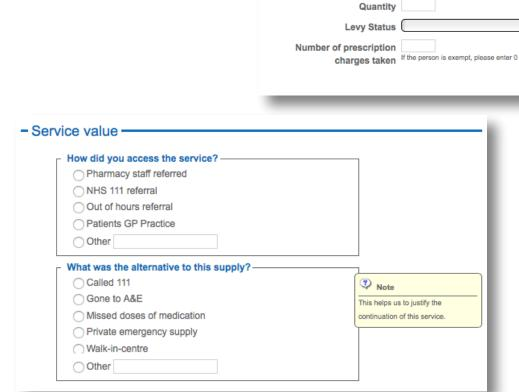
Please get the patient to sign the

exemption certificate that can be

If you need to supply more than

ecord to enter the supply

Please also print off and get the patient to sign a prescription charge exemption form that will be available in PharmOutcomes once you have saved the record.



Please fill in what the patient would have done had this service not been available. This provides crucial information to ensure the service is recommissioned in future years.

Medication Supplied

First product supplied

Second product supplied

Third product supplied

Quantity

Quantity

Once complete, click save and that's it.